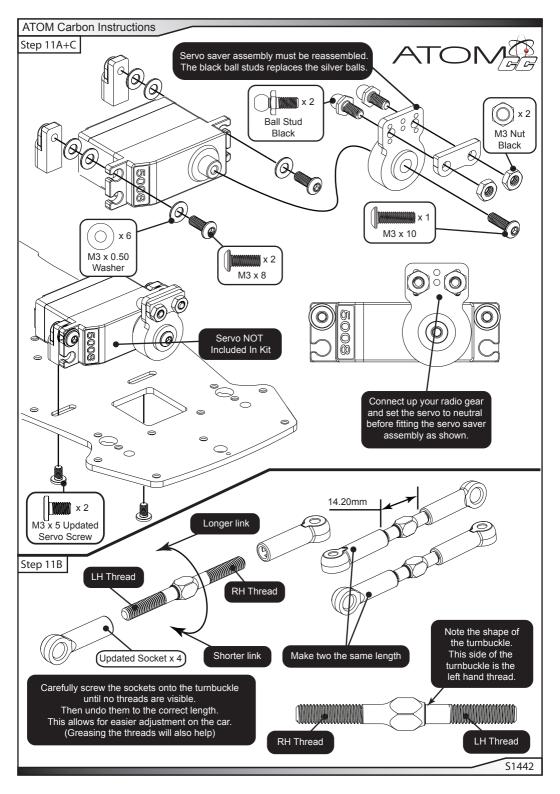
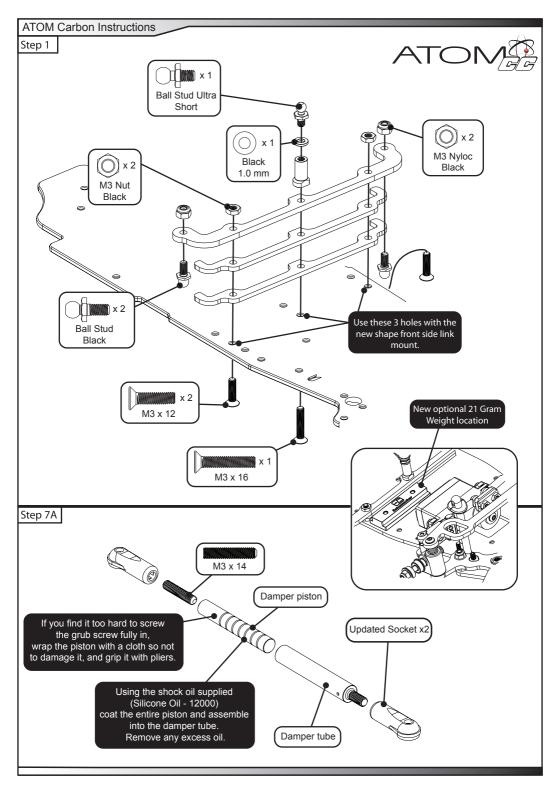


Supplementary Instructions







Instruction Manual





Schumacher Racing 71-73 Tenter Road Moulton Park Northampton NN3 6AX U.K www.racing-cars.com

Additional Items Required

Transmitter and receiver

CR151 - CODE FHSS LCD 2.4G 2 Stick 3Ch Tx+Rx CR153 - CODE Sport 2.4G 2 Stick 3Ch Tx+Rx CR277 - CODE Steenwheel 2.4G 3Ch Tx+Rx



1/12th Servo



CR194 - CORE RC -1/12th/GT12 Servo - 5Kg - 0.08 Sec KO30114 - Servo - RSx 12 - 7.5Kg

Speed Controller

CR173 - PACE 45R Brushless ESC 1s/2s CR199 - PACE 60R Brushless ESC 1S/2S G796 Male Connector Plugs (pk 2)

SPW1403 High Current 14AWG Wire

Li-Po Battery CR172 CORE RC - 3200mAHr 3.7V 25C 1S Lipo







CR161 UAC50 Charger 12v/110-240v 6A CR492 LAC20 - 1S-4S 20W AC Charger

Bodyshell and Paint







Schumacher Racing stocks and distributes the following manufacturers products and full product listings are available on our website at

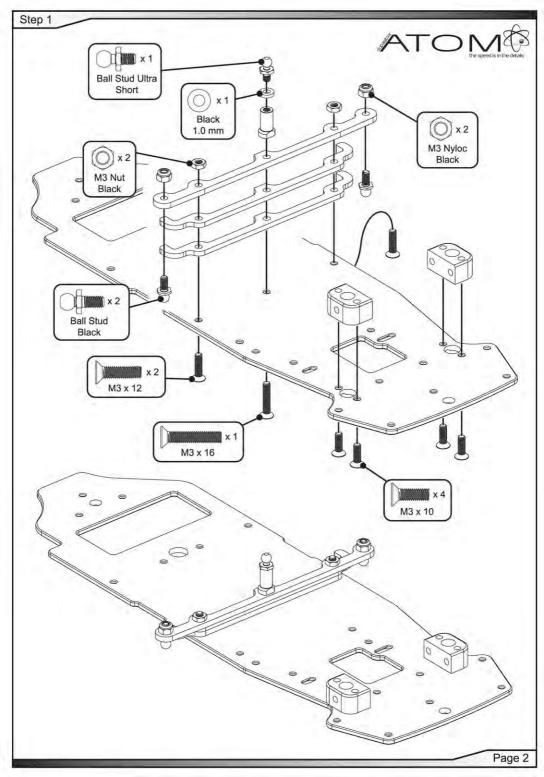
www.racing-cars.com

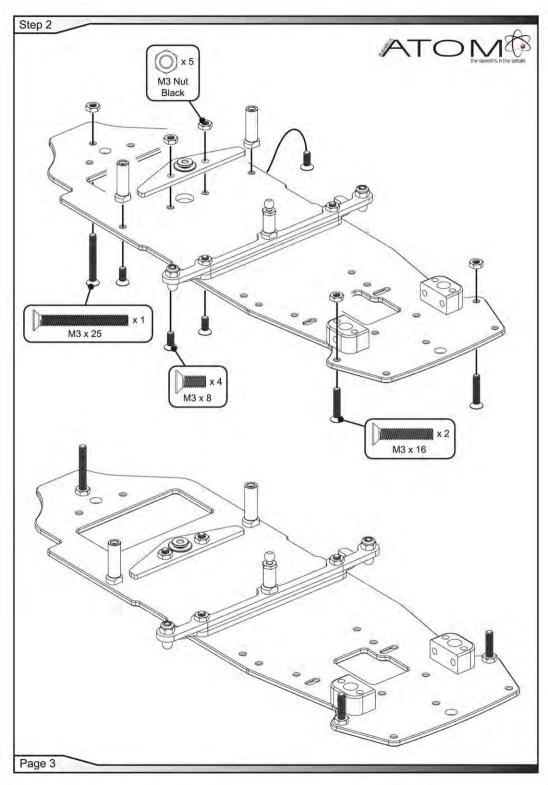
PLEASE NOTE THAT SOME OF THE PRODUCT RANGES BELOW ARE ONLY AVAILABLE IN THE UNITED KINGDOM.

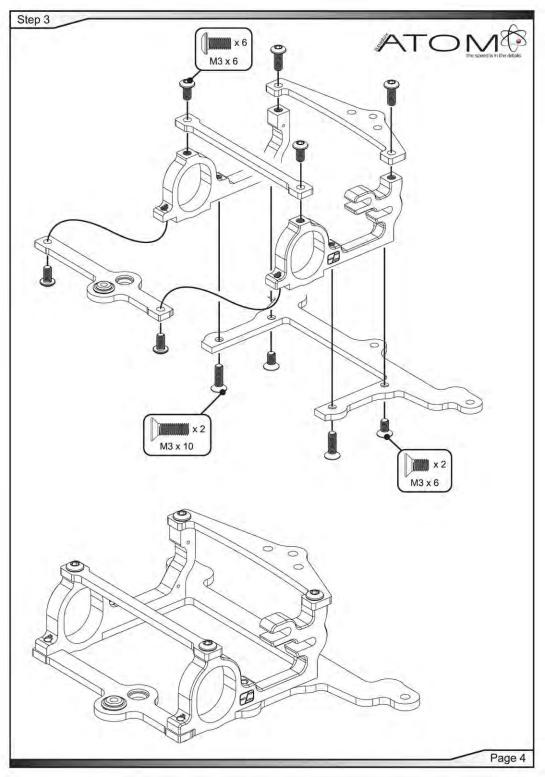


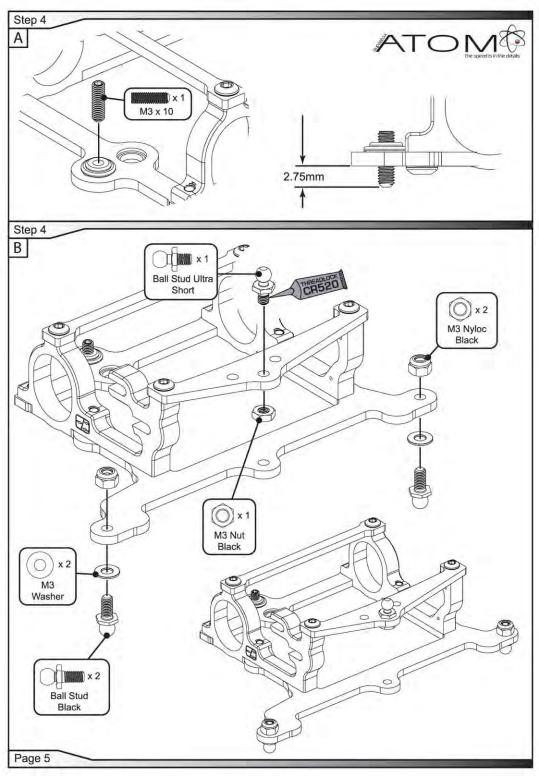
IMPORTANT SAFETY NOTES

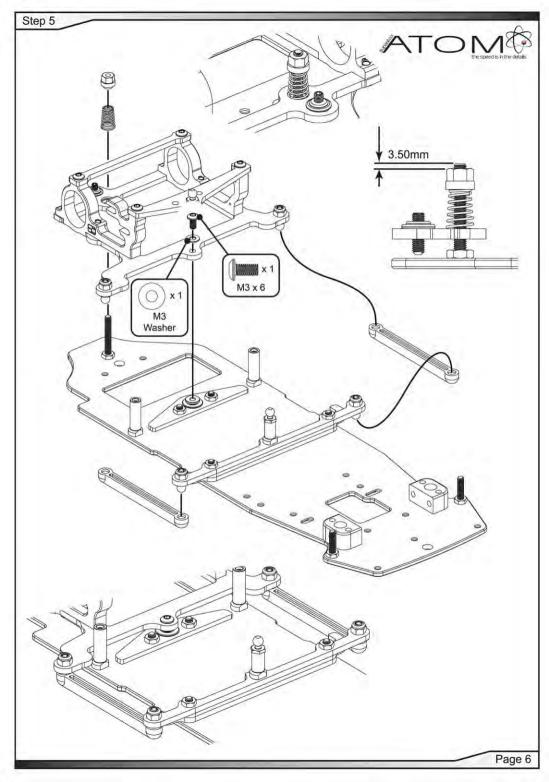
- This product is not suitable for children under the age of 14, without the direct supervision of a responsible adult.
- Select an area for assembly that is away from the reach of small children.
- The parts in this kit are small and can be swallowed by children causing choking and possible internal injuries.
- Exercise care when using hand tools and sharp instruments during assembly.
- Carefully read all manufacturers warnings and cautions for any additional items used in the construction.
- In line with our policy of continuous development the exact details of the kit may vary. DO NOT use this car on public roads or in places where it can interfere with
- traffic, people or animals. Always check the operation of the radio with the wheels off the ground, before
- using the car.
- Make sure the radio and car batteries are fully charged before use.
- Disconnect and remove the battery from the car when not in use.
- Always store and charge LiPo batteries in a fireproof container.
- DO NOT put fingers or any objects inside rotating or moving parts as this may cause injury.
- Make sure the charger is correctly set for the type of battery you are using. Incorrect charging may cause a fire.
- Insulate all exposed electrical wiring. Exposed or damaged wires can cause short circuits and fire.
- The motor and speed controller can become hot during use.
- DO NOT touch them immediately after using your car as this may cause injury.

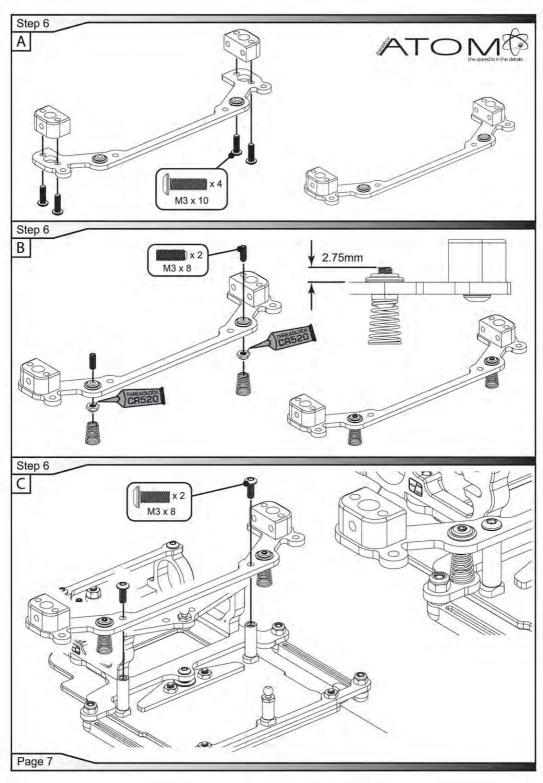


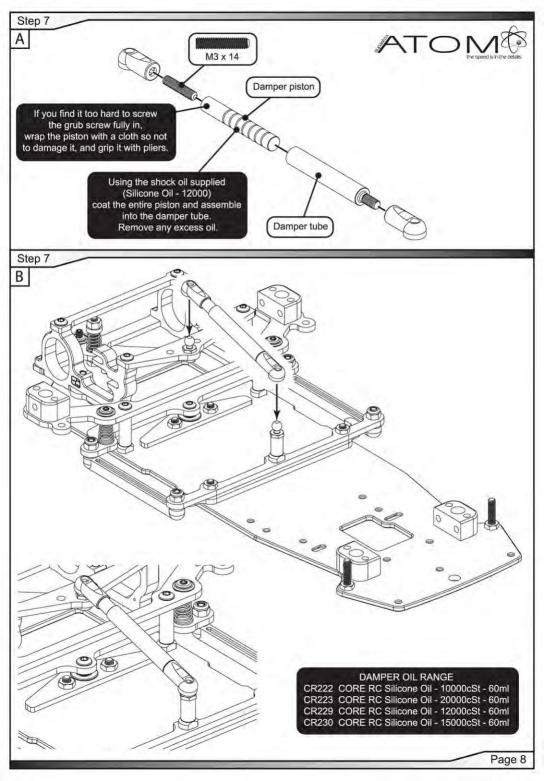


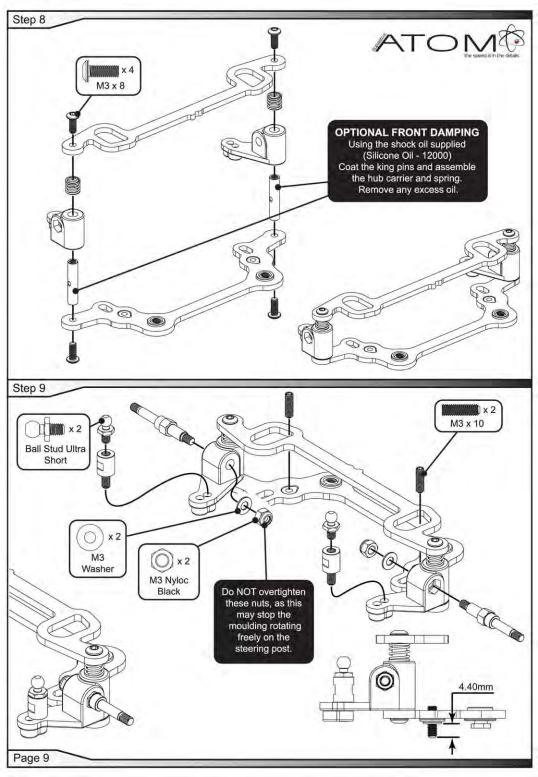


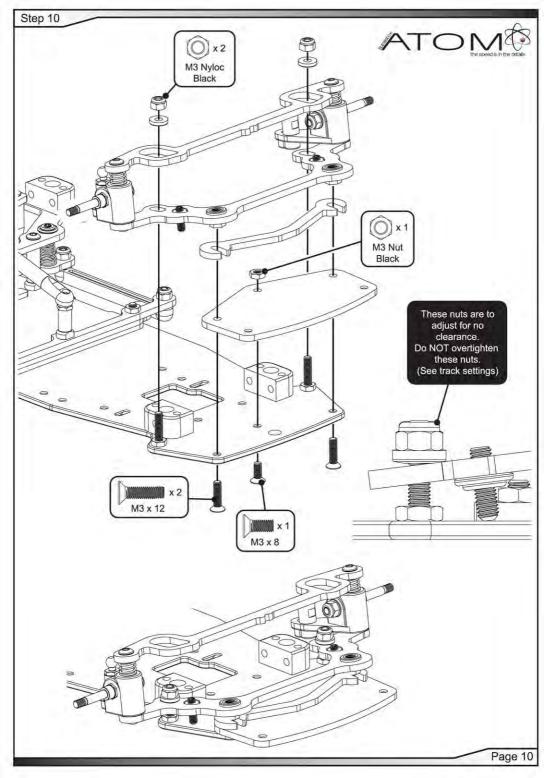


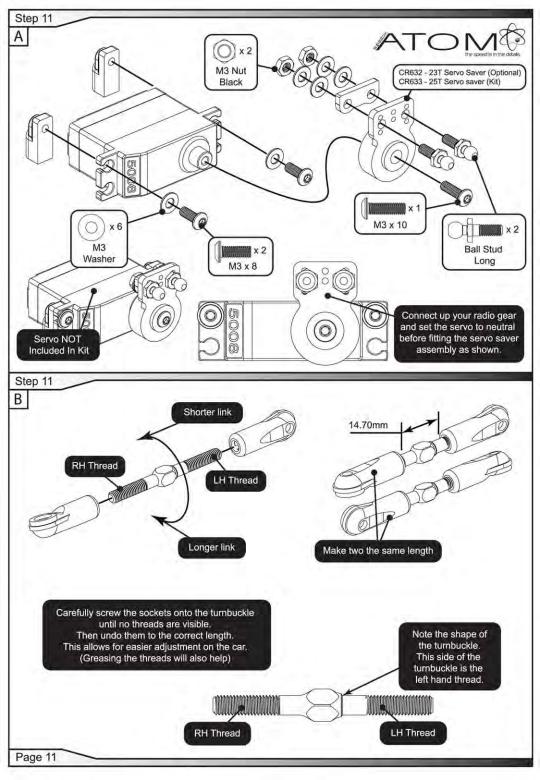


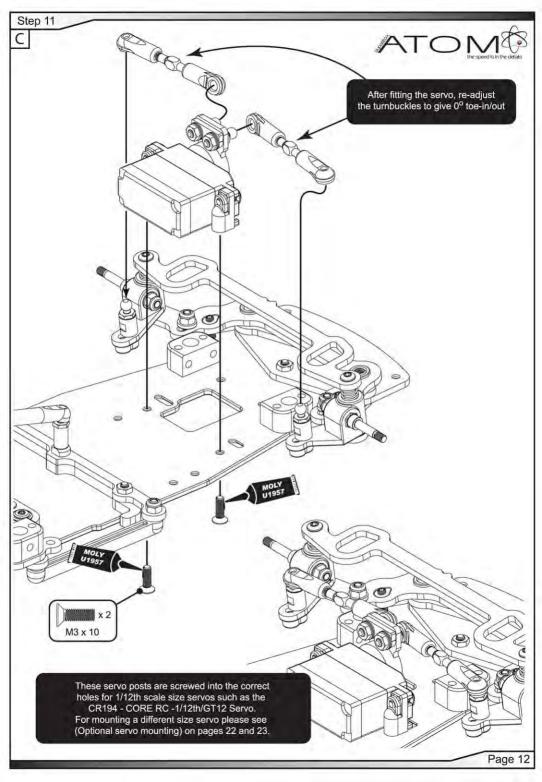


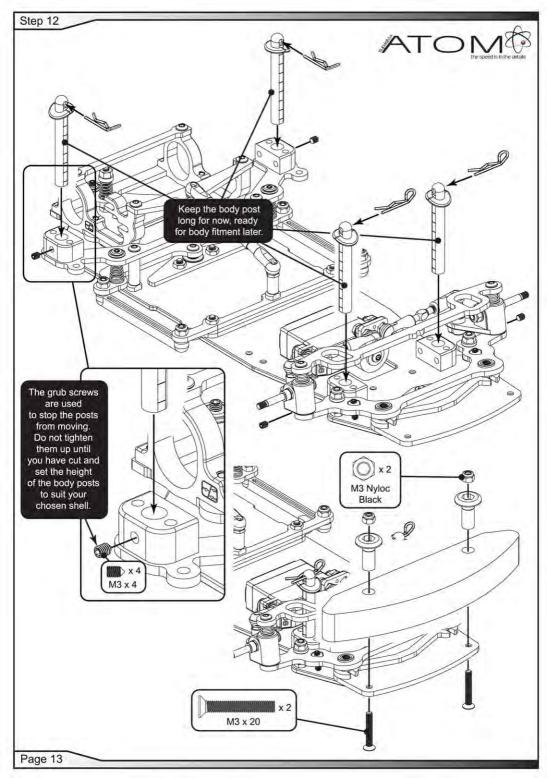


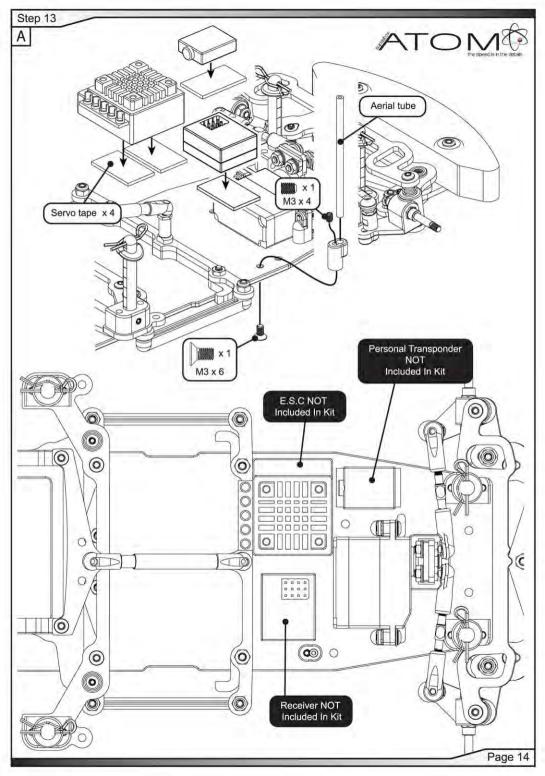


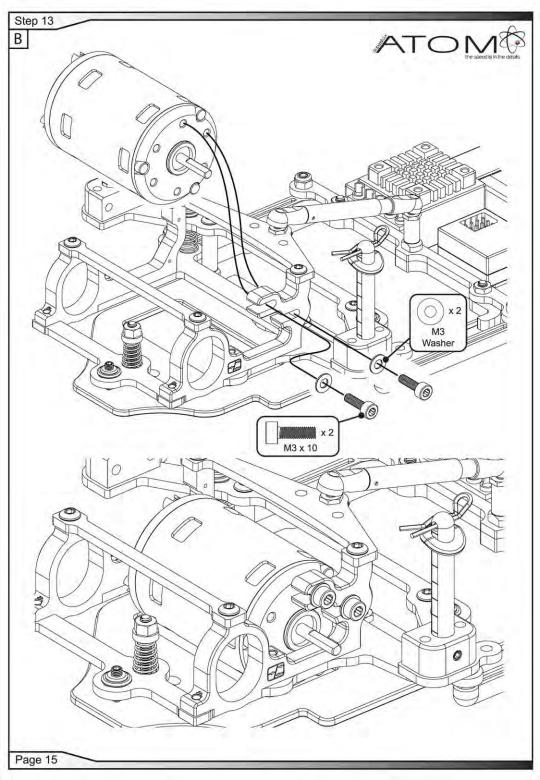


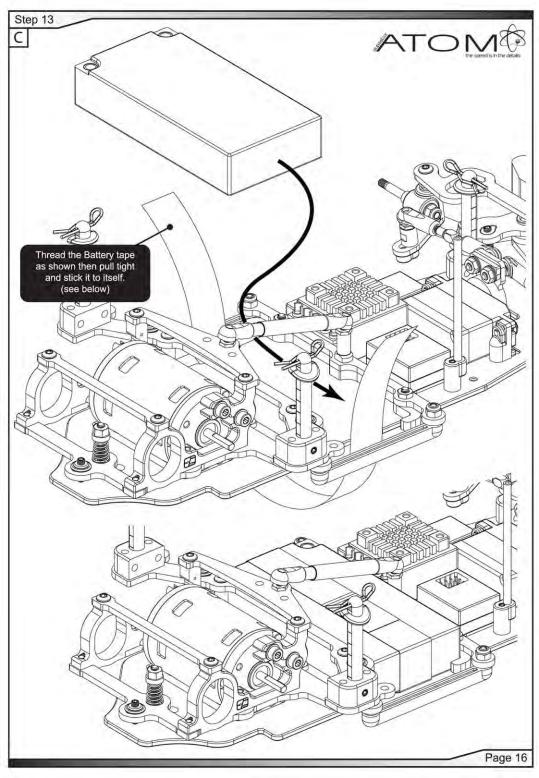


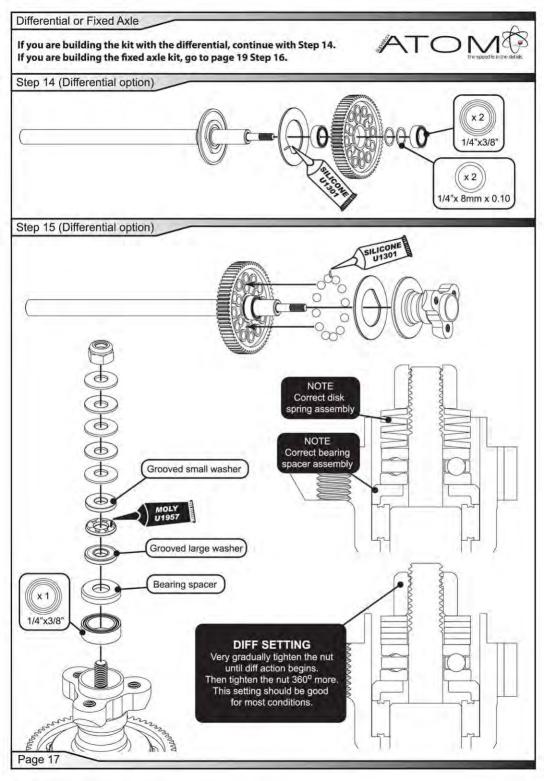


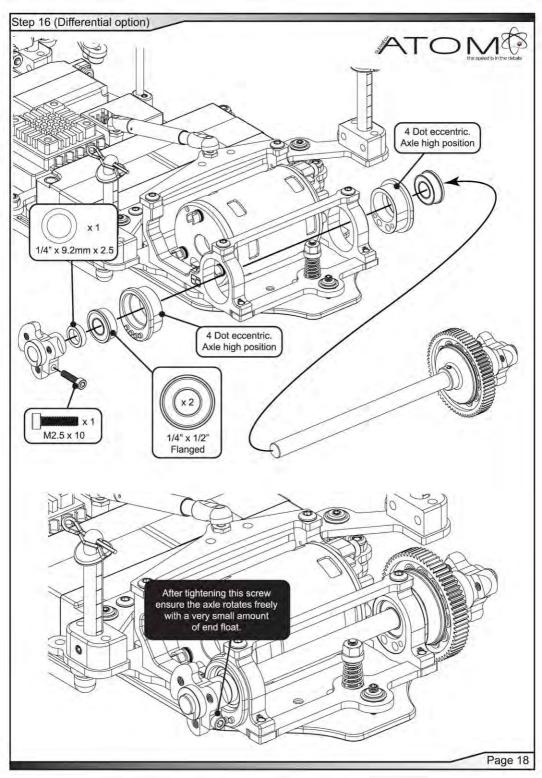


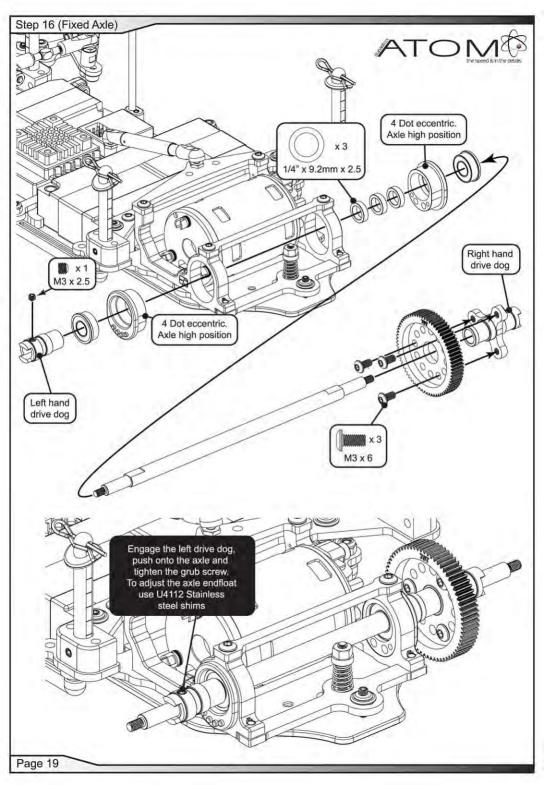


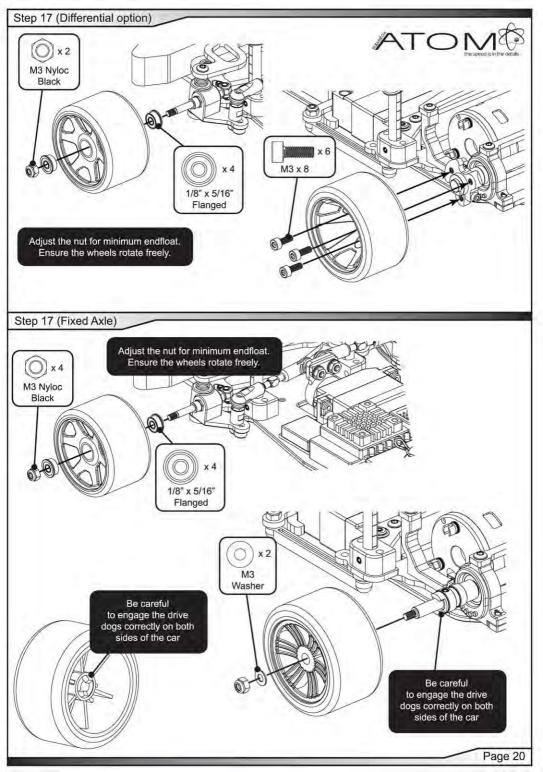


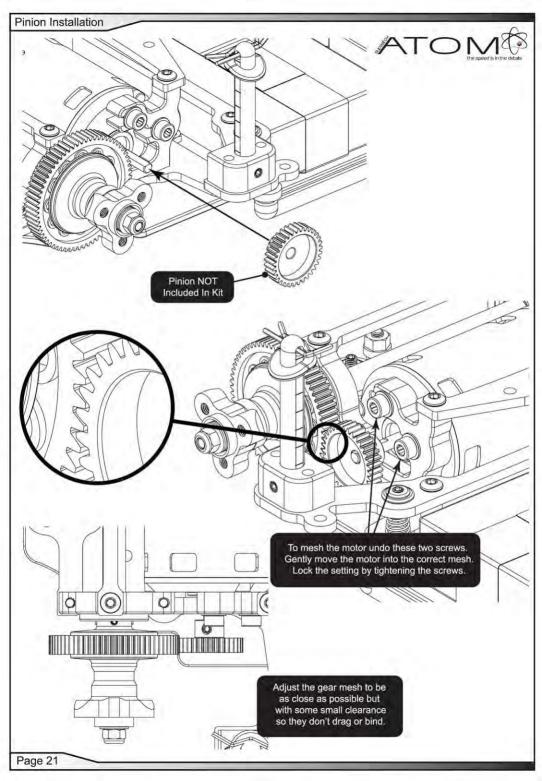


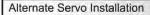








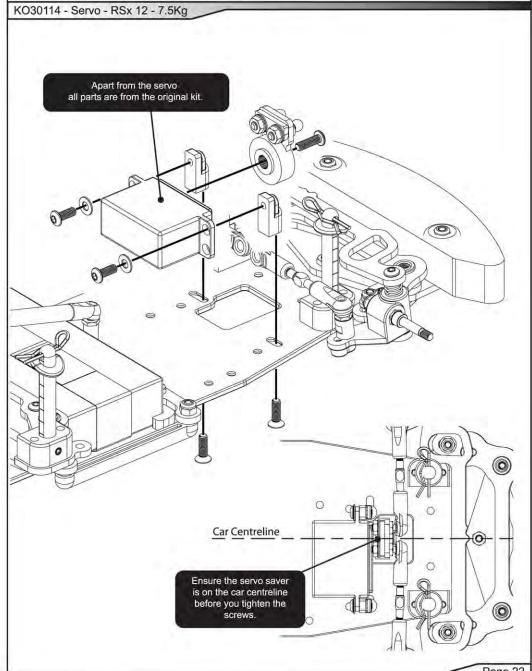




Remember when buying a servo to get the correct servo saver. CR632 Core RC 1/12th Servo Saver 23T



CR633 Core RC 1/12th Servo Saver 25T (Kit Spec)

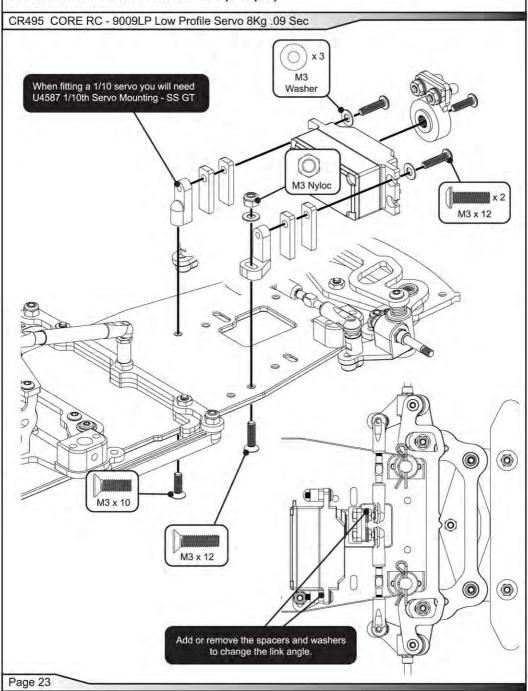


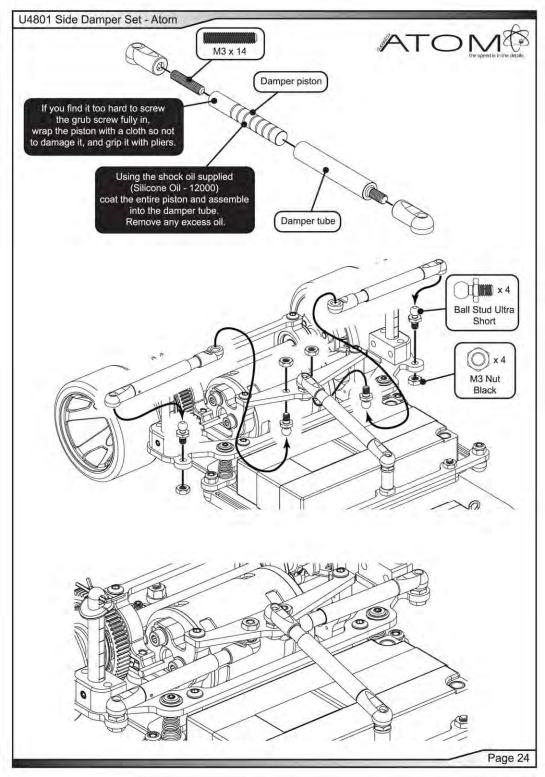


Remember when buying a servo to get the correct servo saver. CR632 Core RC 1/12th Servo Saver 23T



CR633 Core RC 1/12th Servo Saver 25T (Kit Spec)





We recommend you start by building your Atom to the specification shown in this instruction manual. Then there are many adjustments you can make to tune your car to your track and driving style.



Tyres

The most important factor is to get the tyres right. Contact foam tyres are designed for use on carpet tracks.

Use softer front tyres if you want more steering, and harder front tyres if you want less steering. In high traction conditions sometimes you can have too much overall grip.

Using harder tyres all round should make you faster through the

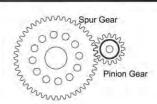
corners with less traction rolling. RACERS TIP

RACERS TIP - If you have too much steering then add a thin layer of superglue (**CR522 or MR-Superglue**) to the outside edge of the front tyre to reduce the front tyre grip. (make sure it is fully dried before returning to the track)

Gear Ratio's Fixed Axle Car

Divide the number of teeth on the spur by the number of teeth on the pinion to calculate the gear ratio. (e.g. 46/16 = 2.87)

A bigger pinion (lower numerical gear ratio) will give more top speed, and less acceleration, be careful not to 'overgear' the car with too big a pinion, because this can cause overheating and damage the speed controller and motor. Always start with a small pinion first.



The rear tyre diameter also effects the gear ratio.

A more accurate method of gear ratio measurement is 'mm/rev', because this takes into consideration the tyre diameter. The example below shows how to do this.

For 50mm tyres.

First work out the gear ratio from the spur gear and pinion (For example 46/16 = 2.87). Then work out the following equation.

$$\frac{50 \text{ (tyre dia)} \times \pi (3.142)}{2.87 \text{(gear ratio)}} = 54.73 \text{mm/rev}$$

32DP GEARS

		8	9	10	11	12	13	14	15	16	17	18	19	20	21	22	23	24
	46						7.1		3.07	2.87	2.71	2.56	2,42	2.30	2.19	2.09	2.00	1.92
	48			2.1			3.69	3.43	3,20	3.00	2.82	2.67	2.53	2.40	2.29	2.18		
9	50			1 4	4.55	4.17	3.85	3.57	3.33	3.13	2.94	2.78	2.63	2.50				
	52		5.78	5.20	4.73	4.33	4.00	3.71	3.47	3.25	3.06	2.89		1	0.0	2 1		

Minimum Combined Tooth Sum 61T Maximum Combined Tooth Sum 70T

48DP GEARS

Pinion

	14	15	16	17	18	19	20	21	22	23	24	25	26	27	28	29	30	31	32	33	34	35	36	37
66													2.53	2.44	2.35	2.27	2.20	2.12	2.06	2.00	1.94	1.88	1.83	1.78
70							1 - 1		3.18	3.04	2.92	2.80	2.69	2.59	2.50	2.41	2.33	2.26	2.19	2.12	2.06	2.00		
74	1 = 1				4.11	3,89	3.70	3.52	3.36	3.22	3.08	2.96	2,85	2.74	2.64	2.55	2.47	2.39	1					
78	5.57	5.20	4.88	4.59	4.33	4.11	3.90	3.71	3.55	3.39	3.25	3.12	3.00	2.89	1									

Minimum Combined Tooth Sum 92T Maximum Combined Tooth Sum 105T

Gear Ratio's Pro Car (Diff)

Divide the number of teeth on the spur by the number of teeth on the pinion to calculate the gear ratio. (e.g. 69/25 = 2.76)

A bigger pinion (lower numerical gear ratio) will give more top speed, and less acceleration, be careful not to 'overgear' the car with too big a pinion, because this can cause overheating and damage the speed controller and motor. Always start with a small pinion first.

The rear tyre diameter also effects the gear ratio. A more accurate method of gear ratio measurement is 'mm/rev', because this takes into consideration the tyre diameter.

The example below shows how to do this.



For 50mm tyres.

First work out the gear ratio from the spur gear and pinion (For example 69/25 = 2.76). Then work out the following equation.

$$\frac{50 \text{ (tyre dia)} \times \pi (3.142)}{2.76 \text{ (gear ratio)}} = 56.92 \text{mm/rev}$$

48DP GEARS

Pinion

	4	20	21	22	23	24	25	26	27	28	29	30	31	32	33	34	35	36	37	38	39
	66							2.53	2.44	2.35	2.27	2.20	2.12	2.06	2.00	1.94	1.88	1.83	1.78	1.73	1.69
Jnc	69	-	_		3.00	2.87	2.76	2.65	2.55	2.46	2.37	2.30	2.22	2.15	2.09	2.02	1.97	1.91			
S	72	3.60	3.42	3.27	3.13	3.00	2.88	2.76	2.66	2.57	2.48	2.40	2.32	2.25	2.18						

Minimum Combined Tooth Sum 92T - Maximum Combined Tooth Sum 105T

Rear Ride Height

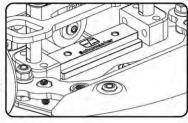
Ride height adjusters are paired to the foam tyre diameters. Note the orientation of the pips, low or high depending on your foam diameter.



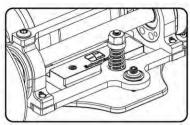
ATO ME Special in the states

Chassis Weights

Using the weight at the front will give more steering, but will cause the initial steering input to react slower.

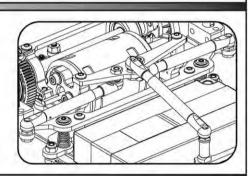


Using the weight at the rear will give more rear traction, and make the car easier to drive.



Damper units

Start with 10,000wt oil for low grip conditions rising to 20,000wt for higher grip conditions



Front Castor and Ride Height

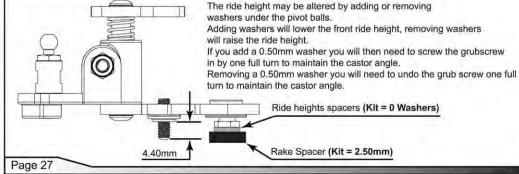
The Initial castor setting is 7°.

Each degree of change is 0.25mm or half a turn on the grub screw.

More Castor increases the amount of steering and aggression.

Less Castor gives less steering but also makes the car easier to drive and can prevent traction rolling.

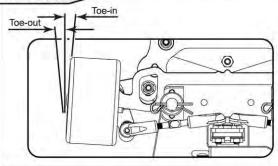
2.50mm Rake spacer	Castor Screw (mm)	Castor Angle				
Yes	4.80	5°				
Yes	4.65	6°				
Yes	4.40	7° (Kit)				
Yes	4.15	8°				
No	2.40	5°				
No	2.15	6°				
No	1.90	7°				
No	1.65	8°				



Car Settings

ATO ME trespect is not reduce

Front Toe-in



Adjust the toe-in with the steering turnbuckles. More toe-in increases stability but reduces steering.
Less toe-in or toe-out increases responsiveness but can make the car more unstable.
Standard setting is 0 to 1° toe-out.
Toe-in is normally never used.

Steering

Use hole 'A' in the steering arm for a high velocity ratio. This means that a small amount of transmitter stick movement will create a relatively large amount of wheel movement, resulting in a fast steering response.

Hole 'B' will lower the velocity ratio and make the car less responsive.

(If you have a transmitter with adjustable endpoints set the steering so that full movement on the transmitter stick, gives full lock of the wheel and no more)



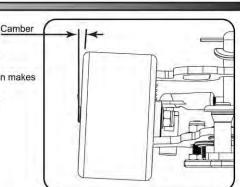
Front camber

More camber slightly reduces initial steering, but creates more aggressive steering through the rest of the corner.

Less camber can increase the initial steering response, but then makes the car easier to drive through the rest of the corner.

Less camber can help remove any traction roll if the track grip becomes very high.

Adjust the camber by fitting the optional camber straps.

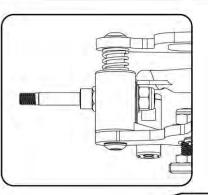


Front Springs

Softer springs will ride the bumps better and generally allow the car to roll more which increases traction.

Harder springs make the car more responsive and are more suitable for high grip tracks.





Rear Spring



This Spring is used to set the pod angle.

Adjust the spring tension so that the pod plate is horizontal when the car is on a flat surface.

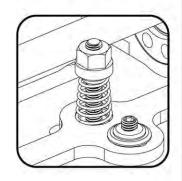
Ensure the droop screw doesn't touch down controlling this. (See below)

Using a harder rear spring can give more initial steering and make the

car smoother and easier in the turn.

A softer spring will give more aggressive mid corner steering and improve the cars bump handling ability.





Rear Droop Screw

Rear droop adjusts the balance of the cars handling.

Less droop makes the car more aggressive, squaring up the turns.

More droop gives less corner rotation but an easier to drive car. More also improves the cars bump handling.

Start with 1mm of droop.

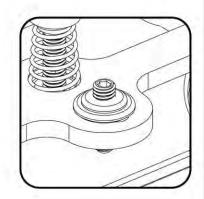
To set this start with the droop screw backed out and screw in to reduce

Measure this by measuring the cars rear ride height, then take all the

weight off the car by lifting from the rear of the top damper tube. (The wheels must still just be touching the floor)

Measure the chassis from the floor in this position and subtract the

ride height to calculate the droop.



Roll Springs

Roll springs are used to control the cars steering balance.

A softer spring will give an easier to drive car.

Stiffer roll springs can be used to give a more aggressive steering car.

The standard setting has the roll springs not compressed and both

just touching the lower pod plate when the car is stationary.

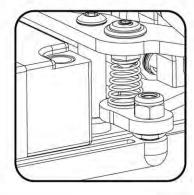
Screwing these downward and compressing the springs creates more

steering while loosening them gives an easier to drive car.

Adjusting these screws allow tweak settings to be finely adjusted.

Ensure they are not too unevenly set.

SOFTER			HARDER
4			→
U4838	U4839	U4840	U4841
BLACK	SILVER	GOLD	NICKEL





G890 SupaStox Hot Hatch Type TS



G892 SupaStox Hot Hatch Type P2



G893 SupaStox Hot Hatch Type FF



G891 SupaStox Hot Hatch Type RC



G902 SupaStox GT12 Body - Type F G905 SupaStox GT12 Body - Type F - Light Weight





G888 SupaStox GT12 Type A Body G904 SupaStox GT12 Body - Type A - Light Weight



G894 SupaStox Touring Type M6



G898 SupaStox GT12 Body - Type AM



G903 SupaStox GT12 Body - Type AU



G906 SupaStox GT12 Body - Type L



CR281 - Ti Pro Ball Studs - Ultra Short - pair CR282 - Ti Ball Studs - Long - pair U4273 - Pro Ball Stud Ultra Short - pk4 U4275 - Pro Ball Stud Long - pk4





CR510 - Kimbrough - Spur Gear 66T - 48DP CR511 - Kimbrough - Spur Gear 69T - 48DP CR512 - Kimbrough - Spur Gear 72T - 48DP



U1905 - Titanium Turnbuckle; purple - 35mm (pr)



U1954 - Pro - Thrust Bearing



U2166 - Alloy Blocks and Flex Body Post - Horizontal



U4826 - Camber Strap 1.0 Deg - S1 - Atom U4827 - Camber Strap 2.0 Deg - S1 - Atom

U3582 - Precision Balance Pivot Set





KITS

K163 Atom GT12 Kit - Non Diff

K164 Atom GT12 Kit - Diff

CHASSIS PARTS

Core Rc Servo Saver Asembly 23T CR633 Core Rc Servo Saver Assembly 25T U119 Aerial Tube (pk4)

U3943 Body Posts and Blocks - SS GT - Atom U3944 Front Hub Carriers - SS GT - Atom (pr)

U4773 Aerial Mount - CAT K2 U4813 Foam Bumper - Atom

U4814 Front Axle - Atom Rake Spacer 2.5mm - Atom U4815

Alloy Chassis - Atom 114816 U4817 Camber Strap 1.5 Deg - S1 - Atom

U4818 Front Beam - S1 - Atom Lipo Nest + Support - S1 - Atom U4819

Manual - Atom U4820

U4821 Pod Base - S1 - Atom U4822 Rear Body Mount - S1 - Atom

U4823 Bumper Mount - Atom U4824 Spring Hanger and Straps - S1 - Atom

U4825 King Pins - Atom (pk2)

BODYSHELLS AND DECALS

Alloy Touring Car Wing Support - Black CR257 CR258 Body Repair Tape - 50mm x 1Mtr G888 SupaStox GT12 Type A Body

G890 SupaStox Hot Hatch Type TS SupaStox Hot Hatch Type RC G891 G892 SupaStox Hot Hatch Type P2

G893 SupaStox Hot Hatch Type FF G894 SupaStox Touring Type M6 G898 SupaStox GT12 Body - Type AM

G902 SupaStox GT12 Body - Type F G903 SupaStox GT12 Body - Type AU G904 SupaStox GT12 Body - Type A - Light Weight

G905 SupaStox GT12 Body - Type F - Light Weight G906 SupaStox GT12 Body - Type L

U3478 Decal sheet - Schumacher and Racing-Cars.Com (pk3)

U4864 Decal Sheet - Atom

SUSPENSION

Ball Studs; Ultra Short - pk U3495 U3497 Ball Studs; Long - pk 4

U3977 Moulded Links 57.2mm (pk3) - SS GT - Atom U4298 Turnbuckle HT - Touring 35mm - (pr) U4547 Ball Sockets Long Pro-Mi5evo Black (pk8)

U4551 Ball Sockets Short Pro-Mi5evo Black (pk8) U4627 Chassis Post Long - SS GT - Atom

114628 Chassis Post Short - SS GT - Atom U4629 Damper Piston - SS GT - Atom U4630 Damper Unit - SS GT - Atom

U4631 Damper Tube - SS GT - Atom 114838 Rear Springs Black - Atom (pr) U4839 Rear Springs Silver - Atom (pr)

U4840 Rear Springs Gold -Atom (pr) U4841 Rear Springs Nickel - Atom (pr) U4842 Front Springs Black - Atom (pr)

U4843 Front Springs Silver - Atom (pr) U4844 Front Springs Gold - Atom (pr) U4845 Spring Tuning Set Front - Atom

114846 Spring Tuning Set Rear - Atom U4847 Rear Spring Seat - Atom U4848 Pod Pivot Ball - Atom

U4849 Steering Arm Posts - Atom (pr) 114850 Low Ball Stud (pk4) - Atom U4851 Side Spring Seat (pr) - Atom

U4852 Plastic Parts - Atom

TRANSMISSION

CR511 Kimbrough - Spur Gear 69T - 48DP U3946 Rear Axle - Non Diff - SS GT - Atom U3948 RH Drive Dog - Non Diff - SS GT - Atom 114057 Spur Gear 48DP - 70T - Non Diff - SS GT - Atom Shim Stainless Steel - 1/4" x 5/16" x 0.004" U4112

TRANSMISSION Cont....

Diff Spacer - SS GT - Atom (2pcs) U4634 U4635 Ride Height Adjusters (8pcs) - SS GT - Atom

MOTA

U4853 LH Drive Clamp - Atom

U4854 Diff Axle - Atom U4855 Diff Washer (pr) - Atom U4856 RH Washer Carrier - Atom U4857 Assembled Diff - Atom

U4858 Trans Housing LH - Atom U4859 Trans Housing RH - Atom U4861 Diff Rebuild Kit - Atom

LH Drive Dog - Non Diff - Atom U4863

BEARINGS AND BALLS

H1031 Bearing Blaster Aerosol 500ml U1300 Axle Grease - Pot U1301 Silicone Diff Lube - Pol

U1957 Moly Grease - Pot

U3939 Ball Bearing 1/4 X 1/2" Flanged Red Seal (pr) U4227 Ceramic Bearings - 1/4 x 1/2 Flanged - (pr)

U4808 1/8" Chrome Steel Ball (pk12) U4809 Ball Bearing 1/4" x 3/8" x 1/8" (pr)

U4810 Ball Bearing 1/8" x 5/16" x 9/64" Flanged Red Seal (pr) 1/8" Silicone Nitride Ball (pk12) U4811

Ceramic BB 1/8x5/16x9/64 Flanged (pr) U4812

SPEED PACKS

U1544 SPEED PACK - Short M3; Cap Hd U1548 SPEED PACK - M3 Washers

U1550 SPEED PACK - Socket Wrenches (pk4)

U1552 SPEED PACK - R Clips

U1606 SPEED PACK - Servo Tape (pk30) U2128 SPEED PACK - Grub-Set Screws M3 M4

SPEED PACK - M3x16-30 Csk Screws (pk12) 112356 U2760 SPEED PACK - M3 Button Hd; 4 to 20

U2856 SPEED PACK - Sticky Cable Clips (pk10) U3021 SPEED PACK - M3x6 Csk Allen Hi-T SPEED PACK - M3x8 Csk Allen Hi-T U3022 U3023 SPEED PACK - M3x10 Csk Allen Hi-T

U3024 SPEED PACK - M3x12 Csk - M3 x 10 Button Screws U3572 SPEED PACK - M3x14 Grub Srew (pk4) U4210 SPEED PACK - Pinion Grub Screw Set (pk10)

U4241 SPEED PACK - M3 Alloy Nyloc Nuts - Black (pk10) U4314 SPEED PACK - Alloy Black M3 Washers (pk18) U4650 SPEED PACK - M3 Nyloc Nut Steel - Black (pk10)

U4651 SPEED PACK M3x10 Grub Screws (pk10) U4652 SPEED PACK M3x2.5 Grub Screws (pk10) SPEED PACK M3x4 Grub Screw - Cone Point (pk10) U4662

U4835 SPEED PACK M3 Steel Nut Black (pk8) U4836 SPEED PACK Grub Screw M3 x 8mm Cup Point (pk10)

U4837 SPEED PACK M2.5x10 Cap Hd (pk8)

SPEED SECRET - OPTION PARTS

CR281 Ti Pro Ball Studs - Ultra Short - (pr) CR282 Ti Ball Studs - Long - (pr) CR510 Kimbrough - Spur Gear 66T - 48DP CR512 Kimbrough - Spur Gear 72T - 48DP U1905 Titanium Turnbuckle; purple - 35mm (pr) U1954 Pro - Thrust Bearing U2166 Alloy Blocks and Flex Body Post - Horizontal

U3582 Precision Balance Pivot Set U4273 Pro Ball Stud Ultra Short - (pk4)

U4275 Pro Ball Stud Long - (pk4) U4587

1/10th Servo Mounting - SS GT - Atom 112th Alloy Servo Post - SS GT - Atom (pr) U4710 U4801

Side Damper Set - Atom U4826 Camber Strap 1.0 Deg - S1 - Atom

U4827 Camber Strap 2.0 Deg - S1 - Atom U4829 Brass Weight - 21g - Atom Lipo Strap and Posts - Atom U4833 M3x8 Alloy Cap Hd Screws (pk6) U4834

U4862 Black Alloy Washers 0.50mm (pk12)



PINIONS

CR4815 Pinion Gear 48DP 15T (7075 Hard) Pinion Gear 48DP 16T (7075 Hard) CR4816 CR4817 Pinion Gear 48DP 17T (7075 Hard) Pinion Gear 48DP 18T (7075 Hard) CR4818 CR4819 Pinion Gear 48DP 19T (7075 Hard) CR4820 Pinion Gear 48DP 20T (7075 Hard) CR4821 Pinion Gear 48DP 21T (7075 Hard) CR4822 Pinion Gear 48DP 22T (7075 Hard) Pinion Gear 48DP 23T (7075 Hard) CR4823 CR4824 Pinion Gear 48DP 24T (7075 Hard) CR4825 Pinion Gear 48DP 25T (7075 Hard) CR4826 Pinion Gear 48DP 26T (7075 Hard) CR4827 Pinion Gear 48DP 27T (7075 Hard) Pinion Gear 48DP 28T (7075 Hard) CR4828 Pinion Gear 48DP 29T (7075 Hard) CR4829 Pinion Gear 48DP 30T (7075 Hard) CR4830 Pinion Gear 48DP 31T (7075 Hard) CR4831 CR4832 Pinion Gear 48DP 32T (7075 Hard) CR4833 Pinion Gear 48DP 33T (7075 Hard) Pinion Gear 48DP 34T (7075 Hard) CR4834 Pinion Gear 48DP 35T (7075 Hard) CR4835 Pinion Gear 48DP 36T (7075 Hard) CR4836 CR4837 Pinion Gear 48DP 37T (7075 Hard) U3414 Pinion: Hard Alloy 48dp - 14T Pinion; Hard Alloy 48dp - 15T U3415 U3416 Pinion; Hard Alloy 48dp - 16T Pinion; Hard Alloy 48dp - 17T U3417 U3418 Pinion; Hard Alloy 48dp - 18T 113419 Pinion; Hard Alloy 48dp - 19T U3420 Pinion; Hard Alloy 48dp - 20T U3421 Pinion; Hard Alloy 48dp - 21T U3422 Pinion: Hard Alloy 48dp - 22T 113423 Pinion; Hard Alloy 48dp - 23T U3424 Pinion; Hard Alloy 48dp - 24T 113425 Pinion; Hard Alloy 48dp - 25T U3426 Pinion; Hard Alloy 48dp - 26T Pinion; Hard Alloy 48dp - 27T U3427 U3428 Pinion; Hard Alloy 48dp - 28T U3429 Pinion; Hard Alloy 48dp - 29T U3430 Pinion: Hard Alloy 48dp - 30T Pinion; Hard Alloy 48dp - 31T U3431 Pinion; Hard Alloy 48dp - 32T U3432 U3433 Pinion; Hard Alloy 48dp - 33T U3434 Pinion; Hard Alloy 48dp - 34T U3435 Pinion; Hard Alloy 48dp - 35T U3436 Pinion: Hard Alloy 48dp - 36T

TEAM MERCHANDISE

G343XI

CR298 CORE RC Hauler Bag Schumacher Rubber Pit Mat - 750mm x 500mm G310 G338 2 Tone Beanie Knitted Hat G339L Jacket - 3 Layer Softshell; Black - L 44inch G339M Jacket - 3 Layer Softshell; Black - M 41inch G339S Jacket - 3 Layer Softshell: Black - S - 38inch G339XL Jacket - 3 Layer Softshell: Black - XL 46inch G339XS Jacket - 3 Layer Softshell; Black - XS - 34inch G339XXL Jacket - 3 Layer Softshell; Black - XXL 48inch G339XXXL Jacket - 3 Laver Softshell: Black - XXXL 50inch G340 Schumacher Baseball Cap - Black G341 Schumacher Flat bill Cap - Black G3421 T - Navy - Large 100% cotton knit mens T - Navy - Medium 100% cotton knit mens G342M G342S T - Navy - Small 100% cotton knit mens G342XL T - Navy - X-Large 100% cotton knit mens T - Navy - XX-Large 100% cotton knit mens G342XXL

T - Navy - XXX-Large 100% cotton knit mens G342XXXL G342XXXXL T - Navy - XXXX-Large 100% cotton knit mens G342XXXXXLT - Navy - XXXXX-Large 100% cotton knit mens G343L Sweat-Navy-Large 80% cotton, 20% polyester knit men G343M Sweat-Navy-Med, 80% cotton, 20% polyester knit men Sweat-Navy-Small,80% cotton,20% polyester knit men G343S

Sweat-Navy-XL, 80% cotton, 20% polyester knit men

G344L Polo - Navy - Large, 100% cotton knit mens

TEAM MERCHANDISE Cont....

Polo - Navy - Med, 100% cotton knit mens Polo - Navy - Small, 100% cotton knit mens G344S G344XL Polo - Navy - X-Large, 100% cotton knit mens G344XXI Polo - Navy - XX-Large, 100% cotton knit mens G344XXXL Polo - Navy - XXX-Large, 100% cotton knit mens G344XXXXL Polo - Navy - XXXX-Large, 100% cotton knit mens G344XXXXXLPolo - Navy - XXXXX-Large, 100% cotton knit mens G355 Schumacher Hauler Bag

G356 Handle for Hauler Bag G357 Small Draw for Hauler Bag G358 Medium Draw for Hauler Bag G359 Large Draw for Hauler Bag

ELECTRONICS

CR162 CORE RC Sensor Checking Widget CR175 GT12 Power Plant-PACE ESC/SP 13.5/1S Lipo CR249 Futaba Servo Wires Black

CR250 JR Servo Wires Black SK-500015 Corner Weight System

SERVOS

CR031

CR194 CORE RC -5008- Servo 5Kg .08 Sec 12th CORE RC - 9009LP Low Profile Servo 8Kg .09 Sec CR495

HSDLP650 Servo (Low Pro) - SSR 1/10 .07s 7.1kg HSDI P750 Servo (Low Pro) 1/10 .10s 11.8kg KO30114 Servo - RSx 12 - .13 - 7.5Kg

TRANSMITTERS AND RECEIVERS

CR151 CODE 2.4G FHSS LCD 2 Stick TxRx CR152 CODE 2.4G FHSS LCD - Rx Only CR153 CODE 2.4G FHSS Sport 2 Stick TxRx CODE 2.4G FHSS Sport - Rx Only CR154 CR277 Code 2.4G FHSS Steerwheel Radio TxRx CR278 Code 2.4G FHSS - Rx Only Battery Holder - Code Stick Transmitter CR498 KO21005 KR-211FH 2.4GHz FHSS Receiver KO21007 KR-413FH Micro Receiver KO80540 EX-1 Ver 3 (KIY) KR-413FH Set - TX + RX KO80700 Esprit IV - Stick Radio Set

UDC Charger Connector Set - 8pcs

CHARGERS AND DISCHARGERS

CR161 UAC50 Charger 12v/110-240v 6A LAC20 - 1S-4S 20W AC Charger CR492 SK-100013 SKY RC - Quattro B6 Charger 50Wx4 AC/DC SK-100046 Sky-RC Quattro B6 Charger 80Wx4 DC SK-100064 T6755 Charger 7A 55W AC/DC Touch Screen SK-100068-01 SKY RC 6 x 80+ Charger Blue Version SK-100069 Synchronous DC Charger 1000W 40A SK-100072 T6200 Charger 12A 200W DC Touch Screen SK-100078-01 SKY RC RS16 - 180W 16A DC Charger SK-100084 Imax B6 Mini Charger 6A 60W DC SK-100087 Ultimate Duo Charger 700Wx2 - 30A DC SK-100089 D100 Dual Charger 100W AC or 2x100w DC - 10A SK-100097

D200 AC/DC Dual Charger 200W 20A + soldering iron SK-100106 S60 AC Charger 60W 6A

SK-200013-01 eFuel 30A 540W Power Supply SK-200015 eFuel 50A 1200W Power Supply

SK-200017-01 SKY RC 17A Power Supply (UK Plug) TP610C Thunder Power 10 Amp DC Balance Charger TP610C-ACDC Thunder Power 10 Amp AC/DC Balance Charger

TP820CD Dual Port 20A DC charger/Cycler

BRUSHLESS MOTORS

HW30401020047 XERUN - 1/10 Sensored BL Motor V10 - 13.5T HW30408001 Juststock - 1/10 Sensored BL Motor - 13.5T HW90040120 XERUN-1/10 Sensored BL Motor 13.5T NR91844 Nosram Pure 2 BL Spec Racing Motor - 13.5T



BRUSHLESS MOTORS Cont

SK-400003-34 ARES Pro BL Motor 13.5T Spec SP000038 1/10 Competition MMM Series 13.5R BL Motor SP001231 Speed Passion Comp V4.0 Motor 13.5T SP138135V3 Speed Passion V3.0 Comp BL Motor; 13.5T TPM-540A135 Thunder Power 13.5T Stock Spec 540 BL Motor

BRUSHLESS ACCESSORIES

CR134 Core Sensor Lead; 180mm
CR254 150mm Flat Bonded Flex Sensor Wire
CR255 200mm Flat Bonded Flex Sensor Wire
CR256 270mm Flat Bonded Flex Sensor Wire
HW2361200 XERUN - Sensor Cable - 120mm
NR925315 NOSRAM Sensor Wire HighFlex 150mm

BRUSHLESS ESC and MOTOR COMBO

SP000194 Reventon-R ESC-2S-Comp V3.0-13.5R Combo
SP000201 Reventon Stock Club Race 13.5 Combo Comp V3 Motor
SP000208 Reventon Stk Clb Rce 13.5R Combo V3 Fix Trnng Motor
SP001039 Reventon Pro V1.1 ESC Comp V3.0-13.5R Combo
SP001147 Reventon Pro V1.1 ESC MMM 13.5R Combo

BRUSHLESS SPEEDCONTROLS

CR173 PACE 45R Brushless ESC 1s/2s
CR174 PACE 45R/60R Programming Card
CR199 PACE 60R Brushless ESC 1S/2S
HW30112121051 XERUN - V3.1 - 15 - Black BL ESC 120A
NR90960 Comet EVO Brushless Speed Control
NR90970 Comet HD Brushless Speed Control
SK-300048 Toro 120A 15 BL Sensor ESC

BATTERIES

CR007

NR999509

NR999518

CR008 CORE RC RED Connector with 2x4mm Tubes CR009 CORE RC RED Connector with 2x4mm Males CR050 CORE RC Silicone Wire 12g - Red 1 Metre CORE RC Silicone Wire 12g - Black 1 Metre CR051 CR052 CORE RC Silicone Wire 12g - Blue 1 Metre CORE RC Silicone Wire 12g - Red/Black/Blue 3x50cm Silicone Wire Black 14 AWG - 1Mtr CR115 **CR287 CR288** Silicone Wire Black 16 AWG - 1Mtr CORE RC - 3200mAHr 3.7V 30/60C 1S Lipo IPCC1S7000SV1 Intellect-Lipo 7000mAh 100C 1S SHV IPCC1S7000V9 Intellect Lipo 7000mAh 1S-90C- 3.7V G4 MR-SB MR33 Lipo Bag

CORE RC Silicone Wire 12g - Red/Black 2x50cm

Lipo 6600 1/12 X-treme Race 1S 100C/50C-3.7V

Lipo 7500 1/12 X-treme 1S 110C/55C-3.7V

GENERAL ACCESSORIES

CR005 CORE RC Battery Tape - Black CR006 CORE RC Battery Tape - Blue CR037 CORE RC - Battery Tape - Purple CORE RC - Silver X-Weights 16pcs CR043 CR058 CORE RC - Black X-Weights 16pcs CR060 Small Body Clip 1/10 - Gloss Black (8) CR061 Small Body Clip 1/10 - Silver (8) CR062 Small Body Clip 1/10 - Gold (8) CR063 Small Body Clip 1/10 - Fluorescent Yellow (8) CR064 Small Body Clip 1/10 - Fluorescent Green (8) CR065 Small Body Clip 1/10 - Fluorescent Red (8) CR066 Small Body Clip 1/10 - Metallic Green (8) CR067 Small Body Clip 1/10 - Metallic Red (8) CR068 Small Body Clip 1/10 - Metallic Blue (8) **CR069** Small Body Clip 1/10 - Metallic Purple (8) CR159 Core RC - Battery Tape - Orange CORE RC - Glass Setup Board CR197 CR297 CORE RC - Neoprene Bag CR522 CORE RC - 522 Pro Tyre Glue + 2 Nozzles G353 Schumacher Glass Setup Board G354 Schumacher - Neoprene Bag Contact RC - Glass Setup Board J003 J004 Contact RC - Neoprene Bag

TOOLS

CR044 CORE RC - Curved Body Scissors CR045 CORE RC - Straight Body Scissors CR102 Magnetic Parts Tray - Purple CR103 Magnetic Parts Tray - Black CORE RC - Polybutler Pit Box; Black CR148 CR271 4 Way Wrench Small - 4.0,4,5,5,5,7,0mm H1026 Ride Height Gauge; Purple Alloy; 0-10mm H1056 Loctite 243 Thread Lock 3ml Schumacher Hex Driver - 1.5mm U2789 U2790 Schumacher Hex Driver - 2.0mm U2791 Schumacher Hex Driver - 2.5mm U2792 Schumacher Hex Driver - 3.0mm 112795 Schumacher M3 Nut Driver Schumacher M4 Nut Driver U2796 Schumacher Body Reamer U2818 Steel Spanner - 5.5mm/3.9mm U4229

PAINT

CR600 Aerosol Paint - White Knight CR601 Aerosol Paint - Yellow Taxi CR602 Aerosol Paint - Fire Red CR603 Aerosol Paint - French Blue CR604 Aerosol Paint - Petrol Blue CR605 Aerosol Paint - Racing Green CR606 Aerosol Paint - Jet Black CR607 Aerosol Paint - Lime Green Aerosol Paint - Tangerine CR608 CR609 Aerosol Paint - Hot Pink CR610 Aerosol Paint - Berry Purple CR611 Aerosol Paint - Neon Yellow Aerosol Paint - Neon Orange CR612 CR613 Aerosol Paint - Neon Red CR614 Aerosol Paint - Neon Green Aerosol Paint - Neon Fire CR615 Aerosol Paint - Neon Carrot CR616 **CR617** Aerosol Paint - Neon Pink **CR618** Aerosol Paint - Neon Blue CR619 Aerosol Paint - Metallic Blue CR620 Aerosol Paint - Metallic Graphite CR621 Aerosol Paint - Metallic Silver CR622 Aerosol Paint - Metallic Purple CR623 Aerosol Paint - Metallic Green CR624 Aerosol Paint - Metallic Red CR625 Aerosol Paint - Metallic White CR626 Aerosol Paint - Clear Sparkle CR627 Aerosol Paint - True Chrome CR628 Aerosol Paint - Clear Backing Aerosol Paint - Window Tint CR629 CR631 Aerosol Paint - Spearmint



TYRE ADDITIVE

CR489 Tyre Traction Bottle (3pcs)
NR96010 NOSRAM Traction additive carpet
SXT00030 SXT 3.0 Traction Compound

1/12 FOAMS; Atom

U4828 Rear Tyre Truer Adapter - Atom
JG35RQ GT12 Rear Q Compound 35Sh - 48mm
JG40FQ GT12 Front Q Compound 40Sh - 46mm
JG40FQ GT12 Front Q Compound 40Sh - 42mm
JG40FQ GT12 Front Q Compound 40Sh - 48mm
JG40FQ GT12 Front Q Compound 40Sh - 48mm
JG42FQ GT12 Front Q Compound 42Sh - 46mm
JG42FQ GT12 Front Q Compound 42Sh - 46mm
GT12 Front Q Compound 42Sh - 46mm
GT12 Front Q Compound 42Sh - 46mm
GT12 Front Q Compound 42Sh - 42mm







G355 - Schumacher Hauler Bag

The Schumacher hauler bag sets a new standard of transporting all your race gear to the track. Super stylish black, grey and white provides a distinctive look but carries that traditional Schumacher branding!

The bag is super easy to manoeuvre with it's 2 position, push button, lightweight aluminium handle and robust moulded wheels. The bag also incorporates a shoulder strap for more carrying options. The handle is also replaceable if somehow it gets damaged. The zips on the Schumacher hauler are also super tough, with upgraded fastenings compared to other bags on the market

Undo the main zips to unveil the 5 tough corrugated boxes, one large, three medium and one small, (all available separately as spare parts) with moulded supports to provide even more strength.

Inderneath the top zipped cover you can find a handy tool tray and positions for all your favourite tools which can be securely fastened in with the elastic straps.

The bag also has handy pockets for many items including one large on the rear to take that all important set up board.

Dimensions 54 x 37 x 60cm Not including handle.

Box sizes;

1x Large - 32x19.5x50cm 3x Medium - 32x24.5x12cm 1x Small - 32x21.5x12cm

The Schumacher Hauler bag requires assembly. Schumacher Set up board and tools **not included**.

Spare Parts

G356 - Handle For Hauler Bag G357 - Small Draw for Hauler Bag

G358 - Medium Draw for Hauler Bag

G359 - Large Draw for Hauler Bag



G353 - Schumacher Glass Setup Board









3 Layer Soft Shell Team Jacket - Black G339XS Extra Small - 34 inch chest G339S Small - 38 inch chest G339M Medium - 41 inch chest G339L Large - 44 inch chest G339XL X Large - 46 inch chest G339XXL XX Large - 48 inch chest G339XXXL XXX Large - 50 inch chest



Team Hooded Sweatshirt - Navy Blue G343S Small G343M Medium G343L Large G343XL Extra Large



Schumacher redag-cors.com



Team Caps - Black G340 Schumacher Baseball Cap G341 Schumacher Flat bill Cap



Team Polo Shirt - Navy blue G344S Small G344M Medium G344L Large G344XL X Large G344XXL XX Large G344XXXL XXX Large G344XXXXX LXXX Large G344XXXXXL XXXX Large G344XXXXXX LXXXX Large



Team T-Shirt - Navy blue G342S Small G342M Medium G342L Large G342XL X Large G342XXL XX Large G342XXXL XXX Large G342XXXXL XXXX Large G342XXXXX LARGE



G338 2 Tone Beanie Knitted Hat



G315 Schumacher Pit Towel



G310 Schumacher Rubber Pit Mat 750mm x 500mm



S500B - Team Schumacher Banner 3ft x 6ft