G42 Setup sheet

DRIVER AND TRACK					
DRIVER		DATE			
TRACK		EVENT			

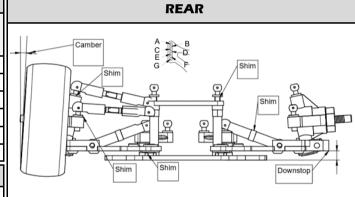


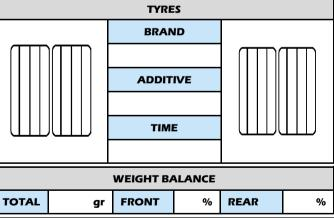
CONDITIONS												
TRACTION		LOW	<i>,</i>	MED	IUM		HIGH	TEMP				
LAYOUT		Technic	:al	М	IX		FAST	REM.	NRKS			
ASFALT		(CARPE	Г		S	моотн		MED	IUM	HIGH	

RESULTS						
QUALI POSITION	FINAL POSITION	BEST LAPTIME	LAPS / TIME			
			/			
ELECTRONICS						
MOTOR		TIMING				
ESC		PROGRAM				
PUNCH		BATTERY				
SERVO		RECEIVER				
TRANSMISSION						
DIFF OIL	cst	WEIGHT	gr			
PINION		SPUR				
au 2 au 2						

		FRON	IT	
Cam	ber	B C C C Shim	A B 1 2	Shim

SHOCKS					
FRONT		REAR			
mm	LENGHT	mm			
mm	SPRING/BRAND	mm			
cst	OIL/BRAND	cst			
	PISTON HOLES				
%	REBOUND	%			
mm	ANTI-ROLL BAR	mm			

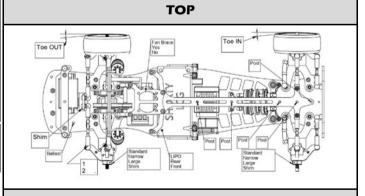




BODY

NOTES

BRAND/TYPE



Caster 2 4 6 6 Shim	Caster 0 2 4 6 6 Shim
---------------------	-----------------------

SIDE