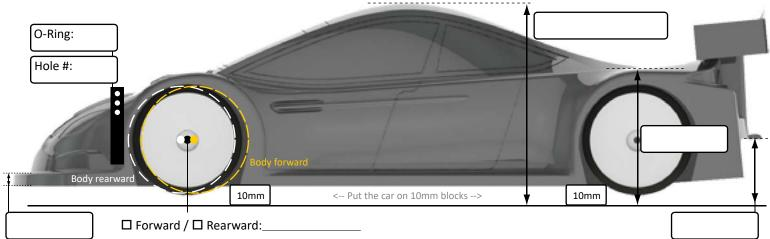
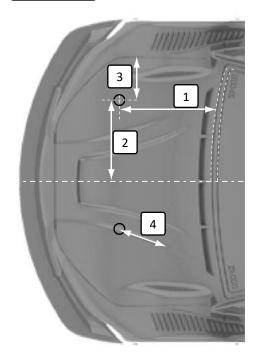
Bodyshell:	Thickness:	Track Conditions
Driver:	Date:	Composition: ☐ Asphalt ☐ Carpet
Event:	Track:	Layout: □ Open □ Mixed □ Technical
Car:	Motor:	<b>Traction:</b> □ Low □ Medium □ High
		_





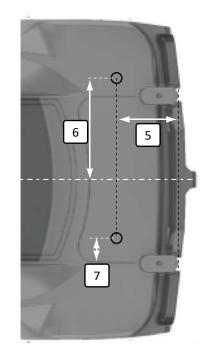
## **Front**

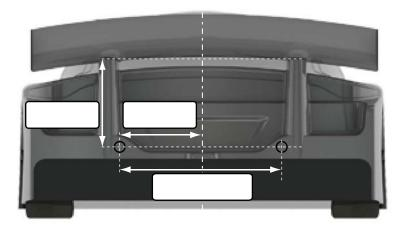
- ☐ From base of windshield (1):\_\_\_\_\_
- ☐ From hood molding line (3):\_\_\_\_\_
- ☐ From back of molding line (4):\_\_\_\_\_

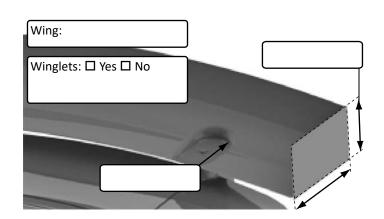
## Rear

- ☐ From back of wing mount (5):\_\_\_\_\_
- ☐ From centerline (6):\_\_\_\_\_
- ☐ From trunk line inwards (7):\_\_\_\_\_
- ☐ From "mounting help" line outwards:\_\_\_\_\_
- ☐ Horizontal Body Mount

Body Weight (Track ready):\_







**Notes**